

#### **ELIS 2021 - EUROPEAN LANGUAGE INDUSTRY SURVEY**

POWERED BY ELIA | EMT | EUATC | FIT EUROPE | GALA | LIND | WOMEN IN LOCALIZATION





John O'Shea *FIT Europe* 

# ELIS 2021: Tech - Tools – Initial Findings and Outlook



### ELIS 2021 - 9th edition

What: Initiated in 2013 by EUATC, the European federation of national associations of translation companies.

Who organises it: Run in partnership with ELIA, FIT Europe, GALA, the EMT university network, the European Commission's LIND group, and - since this year - Women in Localization.

Who participates in it: Open to Language service companies, independent language professionals, training and language technology providers, language service buyers, private and public translation departments.



### ELIS 2021 - 9th edition

2021: 907 responses

172 language service companies
575 independent language professionals
105 representatives of training institutions
44 language departments and language service buyers
11 language technology providers

Why: The survey covers market trends, expectations & concerns, challenges and obstacles, as well as changes in business practices.

## ELIS 2021 – What we look at

#### Language Service Companies

Tech acquisition Actual v planned

Changes in tech usage

**Developments** 

**Rise of MT** 

**Emerging trends – RSI / AI** 

#### Independent Language Professionals

Tech usage Planned investments

**Tech-related stress** 

**Tech-related training** 

**Rise of MT** 

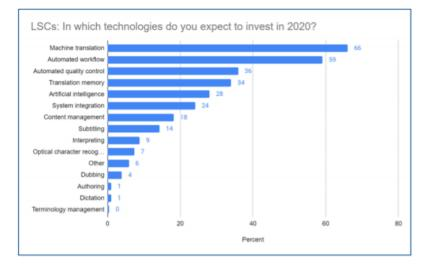
Emerging trends – RSI / AI





### LSCs

MT the strongest technology trend, but CAT still going strong Workflow technology is high on the agenda among translation companies Automated QA getting more attention Independent professionals mainly focused on CAT technology Automated Interpreting and Audio/Video solutions still far behind Technology wish-list strongly depends on respondent type



In 2020, LSCs respondents invested most heavily in remote interpreting systems (15%) and machine translation (9%).

In 2021, focus will apparently be on project management related automation such as project administration, followup, workflow and reporting.

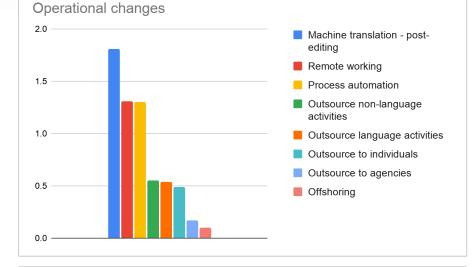
Among the improvement requests for translation management systems (74% of the respondents answered that question and therefore indicate that they are using some sort of TMS), CAT/MT interaction and quality management features are top of the bill.





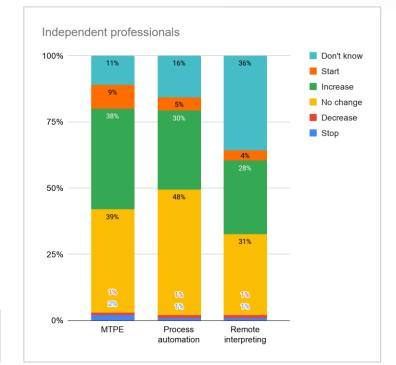
### **Operational changes**





Average of score: Start = 5, Considerably increase = 2, Increase = 1, Decrease = -1, Considerably decrease = -2, Stop = -5

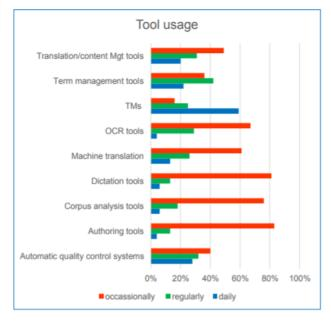
The Increase & Start categories cover all freelance respondents that work as interpreter (approx. 30%).



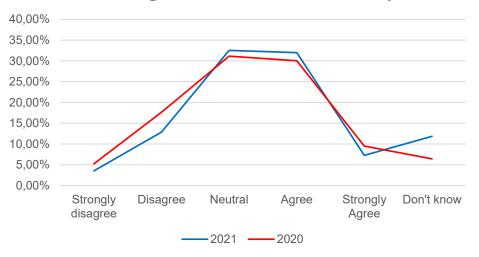


### **Independent Professionals**





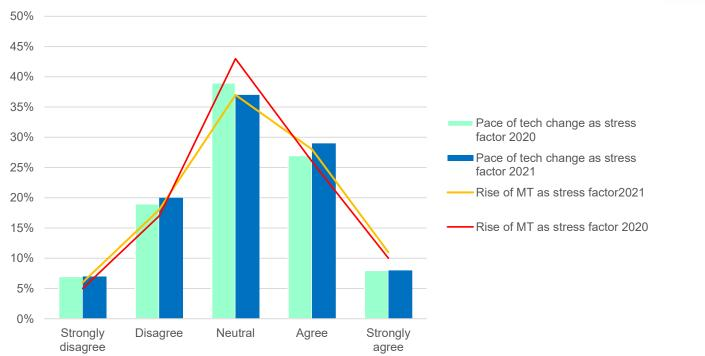
Tech training sufficient to allow me to compete



CAT tools continue to dominate – MT usage on the rise - Major scope for tech providers to offer better training



### **Independent Professionals**



#### Tech as a stress factor



### Industry mood and Outlook – only part of the picture

	Companies	Investment	Disinvestment	2018	2019	2020	2021
Austria	16	9	4	0.67	1.3	0.7	0.3
Belgium	9	6	0	0.62	0.57	0.8	0.7
Bulgaria	6	4	2				0.3
Czech Republic	6	6	0	1.4	1.2	0.5	1
Denmark	2	1	0	0	1	1	0.5
Estonia	7	8	0	0.67	0.8	0.8	1.1
Finland	2	3	0	1	0.57	2	1.5
France	5	2	2	1.1	0.53	0.7	0
Germany	12	10	5	0.8	0.89	1.6	0.4
Greece	2	2	0	0.7	1.2	0.7	1
Hungary	8	2	2	1	0.88	0.7	0
Italy	8	8	0	0.91	0.76	1.3	1
Latvia	4	2	0	1.17	2	0.7	0.5
Lithuania	5	6	0		0.71	0.8	1.2
Netherlands	9	8	0	1.27	1.42	1	0.9
Poland	3	2	2	1	0.8	0.4	0
Portugal	9	6	0	0.92	1.18	1	0.7
Romania	5	6	0	0.71	0.43	1	1.2
Russia	5	5	2				0.6
Serbia	1	0	0	0.86	0	1.5	0
Slovakia	1	1	0	0.6	0.67	1	1
Slovenia	6	3	2	1.36	1.44	0.9	0.2
Spain	14	3	2	0.76	0.56	0.7	0.1
Sweden	2	0	0	1	0.67	1.7	0
Ukraine	1	2	0				2
United Kingdom	13	10	0	0.53	1.1	0.8	0.8
				0.9	0.9	1.0	0.6



Sentiment = (Investment score disinvestment score) / Number of companies.

Score 0 = as many investment as disinvestment intentions

Green:	Sentiment > 0.5
Yellow:	Sentiment between 0 and 0.5
Red:	Sentiment < 0
Grey:	Below response threshold

Significant number of countries below threshold (results less reliable)

Global industry mood deteriorated compared to previous years



#### Main event



**Preliminary results** 

Overall survey findings to be presented at online event on 15 April

Follow: FIT Europe @FIT\_Europe EUATC @EUATCNews

for more details about how to register and attend

Thank you!